



2019 ALL NEW LYSAGHT KLIP-LOK 406 SOLAR TILT MOUNT

Better Design, Better Support, Better Price

We respect your project and installation. Every single detail of this 2019 new solar roof mount has been considered and optimized

- Rail structure has been optimized to enhance strength, and additional anti-sliding design for modules positioning stability
- Rail splice comes with side joining between rails, adding bottom holding increase significantly supporting strength.
- Universal mid clamp is fully per-assemble, self-standing by recessed spring and grounding clip. Universal for 30-40mm size solar modules. Inverted hooks for better contact with module frame.
- Universal end clamp is fully per-assemble for 30-40mm module size.


Every component has been fully optimized with better design, better support for easier, faster installation experience. 2019 ALL NEW SOLAR ROOR MOUNT is a professional choice for your roof solar mounting.





ASSEMBLY






New & Improved:

THE PROFESSIONALS' CHOICE With Superior Aesthetics

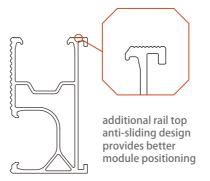
NEW RAIL





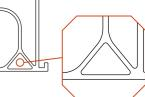
Sectiom characteristics

Section area moment	S ₃ =1851.55mm ³ 、S ₂ =1174.93mm ³
Moment of inertia	l ₃ =73040.08mm ⁴ 、l₂=25980.17mm ⁴
Cross section modulus	$W_3(min) = 2634.66 mm^3$, $W_2(min) = 1754.98 mm^3$






compressive properties has been greatly increased by unique tripod structure.






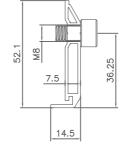
NEW RAIL SPLICE











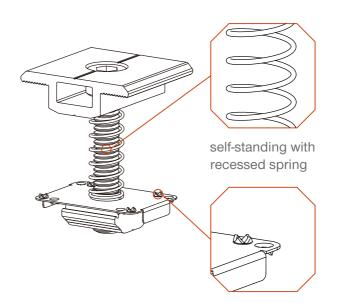
the additional bottom supporting to two joining rails provides additional safety and strength and significantly increase the rail compressive capacity.



NEW MID CLAMP 30-40MM

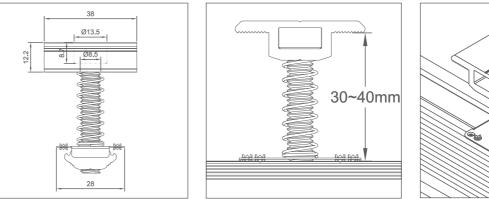




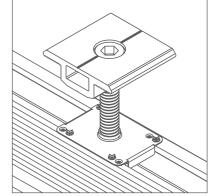


grounding pins 4 for rail, 4 for panel frame

The mid clamp is universal for 30mm-40mm module size, fully pre-assembled with grounding clip, self standing by recessed spring.



universal for 30mm-40mm



Self-standing,fully pre-assembled

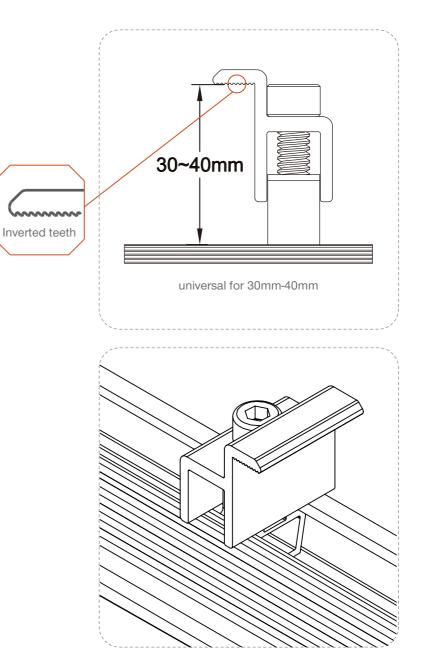


NEW END CLAMP 30-40MM






The END clamp is universal for 30mm-40mm module size, fully pre-assembled.

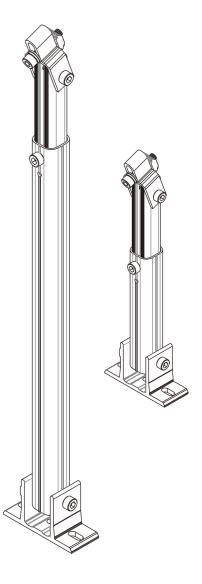




ADJUSTABLE LEGS







Internal tube L=200mm Exterior leg L=200

Internal tube L=360mm Exterior leg L=360

